The University of Western Australia School of Engineering Prof. Thomas Bräunl

Embedded Systems ELEC3020

Lab Assignment 9 – Image Processing

TEAMS: This lab will be conducted in teams of 2 students

EQUIPMENT: Mobile Robot with Embedded Controller, sensors and motors

https://robotics.ee.uwa.edu.au/eyebot/

Points: 10

PREPARATION: Prepare this lab at home by using the *EyeSim* simulator:

https://robotics.ee.uwa.edu.au/eyesim/

EXPERIMENT 1 (2 points)

Write a program to "teach" an object color:


- Display current camera images on LCD, marking center with cross hairs
- When button is pushed, record average HUE value from 3x3 center area


EXPERIMENT 2 (6 points)

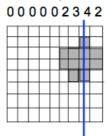
Search for largest object matching hue from previous experiment in live image sequence.

- 1. Convert the RGB image to a HSI image as per lecture notes
- 2. Convert the HSI image to a binary image (1 for match / 0 for no match). A match is achieved if a pixel's Hue value is within a range of the desired red hue [hue–x, hue+x] and the Intensity value is above a reasonable threshold. On the LCD, overlay matching pixels in red over the grayscale input image.
- 3. Create a histogram by adding all values of the match image
 - a. Column histogram by adding values column by column
 - b. Row histogram by adding values row by row
- 4. Find maximum value of the column histogram and the row histogram.

If max. value is above threshold, plot the found position as cross hairs on LCD







EXPERIMENT 3 (2 points)

Rotate the camera with its servo towards the detected object. Use a P-controller or On-Off-controller to rotate the camera in every time step, so it continuously centers the detected object.